

PEBLOHEALTHCARE

Interiors Product Brochure



CustomerService@TheOfficeLeader.com www.TheOfficeLeader.com











About us

The Office Leader manufactures a complete line of casegoods and seating specifically designed for use in healthcare environments.

About our Product Construction

- All sides and backs are 1" (2.5cm) thick high density particle board thermally fused with ultra low emmission melamine creating a strong skeleton.
- Cabinets are fastened with 3/4" (1.9cm) steel screws and 1" (2.5cm) heavy gauge steel brackets. This method of construction is the most durable and long lasting
- All units are edged on all exposed sides with 3mm low emission PVC impact resistant edging
- All cabinets are fitted as standard with four adjustable steel levelling glides in black, threaded into a steel t-nut with a maximum height of 1.25" (3.17cm)
- Spillproof tops and Drawer faces (Optional)
- Intelligent design features like Accident Prevention Safety Slides
- 20 standard finishes, Dozens of style options and accessories
- Components can be modified for size and shape
- Complete custom units are also available

Environmental

Our entire line of casegoods has been rated SCS Gold Certification by an independent tester and can contribute to LEED points. Check with your representative for more details.

Warranty

Our products' long term performance is so reliable, we offer a limited lifetime warranty on all materials and workmanship. No other manufacturer stands behind their product like The Office Leader.









CustomerService@TheOfficeLeader.com



TABLE OF CONTENTS

About Us

Bedside Tables

Dressers

Single Wardrobes

10

Double Wardrobes

12

Wood Dining Chairs

16

Metal Dining Chairs

Dining Tables

20

Lounge Chairs & Loveseats

Beds & Head / Foot Boards

26

Medical & Lab Furniture

28

Customization

30

Overbed Tables

31

Mattresses

32

Administrative Offices

Administrative Reception & Meeting

36

Handles

Casegood Finishes

38

Top and Kickplate Styles

Drawerfront and Doorfront Styles





ROOM FURNITURE BEDSIDE TABLES

Every patient room requires a functional bedside table to store personal items. Our selection of stylish bedside table helps make the resident feel more comfortable in unfamiliar surroundings. Optional features like vented backs, drawer liners, casters and solid surface tops add to the already exceptional value of our standard line.



400 SERIES

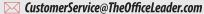
Custom Headwall, Wardrobe, Bedside Table Platform Bed with Head and Foot Board Shown in Front Style E, Top Style 1 Finish: Cappuccino Cherry / Handle: Straight Silver

CUSTOM LAYOUT B.PG4













400 SERIES

- 3 Drawers
- Available with or without a lock
- Shown in Top Style 1, Front Style A
- Finish: Copa / Handle: Straight Silver

H4/BT/2020/3DW/29



100 SERIES

- 1 Drawer 1 Door
- Available with or without a lock
- Finish: Natural Maple
- Handle: Straght Silver

H1/BT/2020/1DW1DO/29



400 SERIES

- 1 Drawer 1 Door with Power and Data Module
- Available with or without a lock
- Shown with Raised Panels, Front Style B
- Finish: Candlelight / Handle: Straight Silver

H4/BT/2020/DODW/29



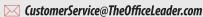
200 SERIES

- 3 Drawers
- Available with or without a lock
- Shown including 4 Round Post Legs
- Finish: Candlelight / Handle: Straight Silver

H2/BT/2020/3DW/29/4RND














To accomodate rooms with larger available space or residents with longer stays, include a dresser into the layout. Dresser units add extra drawer storage for intimate items as well as a countertop to display keepsakes or incorporate medical equipment.



200 SERIES

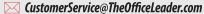
Custom Headwall, Wardrobes, Double Dresser Platform Bed with Head and Foot Board Shown with Round Post Legs in Silver Finish: Natural Maple / Handle: Straight Silver

CUSTOM LAYOUT B.PG6













200 SERIES

- 4 Drawers
- Available with or without a lock
- Shown with Round Post Legs in Silver
- Finish: Hot Fudge / Handle: Bar Silver

H2/DR/3219.5/4DW/36



400 SERIES

- 3 Drawers
- Available with or without a lock
- Shown in Top Style 1, Front Style B
- Finish: Natural Maple / Handle: Straight Silver

H4/DR/3320/4DW/36



100 SERIES

- 6 Drawers
- Available with or without a lock
- Finish: Chocolate Pear / Handle: Knob Silver

H1/DR/6120/8DW/36



400 SERIES

- 8 Drawers
- Available with or without a lock
- Shown in Top Style 1, Front Style B
- Finish: Summerflame / Handle: Rail Silver

H4/DR/6120/8DW/36










ROOM FURNITURE SINGLE WARDROBE

One of the most versatile items in the line, single width cabinets can be customized to suit dozens of applications. Taking up only a small footprint, closed door storage, open display shelving, or pull down closet rod options are all available. Also add multiple drawers for extra storage or a tackboard for communication between co-workers or to accomodate memory care residents.



100 SERIES HEADWALL

Custom Headwall Featuring 3 Drawer Dresser, Upholstered bench, Single Wardrobe and Open Worksurface


Finish: Hot Fudge / Handle: Straight Silver

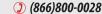
CUSTOM LAYOUT B.PG8













200 SERIES

- 1 Door 2 Drawers
- With Coat Rod and Interior Shelf
- Finish: Hot Fudge & Candlelight
- Handle: Knob Silver

H2/WR/2224/1DO2DW/72



400 SERIES

- 1 Door 1 Drawer Wardrobe
- With Coat Rod and Interior Shelf
- Shown in Front Style A
- Finish: Cappuccino Cherry / Handle: Straight Silver

H4/WR/2224/1DO1DW/72



200 SERIES

- 1 Door 1 Drawer Wardrobe
- With Coat Rod and Interior Shelf
- Shown with 4 Round Post Legs in Silver
- Finish: Dark Rum / Handle: Straight Silver

H2/WR/2224/DODW/72/4RND



400 SERIES

- 1 Door 2 Drawers
- With Coat Rod and Interior Shelf
- Finish: Brunito Cherry / Handle: Knob Silver

H4/BT/2224/DO2DW3DW/29












ROOM FURNITURE DOUBLE WARDROBE

Providing ultimate storage capacity, the double wardrobe can be configured as a built in, or as a stand alone unit.

Customize your storage with a myriad of options including features like: extra drawers, coat rods and hangers, closed door shelving or digital RFID locks.



100 SERIES BEDROOM

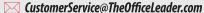
Custom Platform Bed with Headboard and Footboard Douible Door Wardrobes, 4 Drawer Dresser, Locking 3 Drawer Bedside and Custom Overhead Shelf. Cappuccino Cherry and Silver Knob Handles

CUSTOM LAYOUT B.PG6















200 SERIES

- 3 Drawers, Closed Door Storage with Interior Shelf and Wardrobe With Coat Rod
- Finish: Cappuccino Chery
- Handle: Knob Silver

H4/WR/4224/3DO3DW/72



200 SERIES

- 2 Drawers, 2 Doors
- With Coat Rod and Interior Shelf
- Finish: Cappuccino Cherry & Maple
- Handle: Straight Silver

H2/WR/3624/2DO2DW/72



400 SERIES

- 2 Doors
- With Coat Rod and Interior Shelf
- Shown in Front Style D
- Finish: Shiraz Cherry / Handle: Straight Silver

H4/WR/3624/2DO/72




200 SERIES

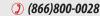
- 2 Doors 2 Drawers
- With Coat Rod and Interior Shelf
- Shown in Front Style B
- Finish: Natural Maple / Handle: Straight Silver

H4/WR/3624/2DO2DW/72













DINING FURNITURE WOOD FRAME CHAIR

A well appointed dining room is essential to the warmth of a residence's interior. An inviting decor begins with a stylish dining chair. All the items in our line are made to meet the durable needs of a commercial healthcare environment.

Features include solid wood construction, webbed seating and gentle curves to keep residents safe. Specialized options like casters and swivel seats are also available.

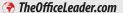


DINING ROOM


Hundreds of standard upholstery and finish combinations lets designers easily choose product that perfectly integrates with the surrounding decor.

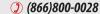
CUSTOM LAYOUT B.PG12 page 12











HCH245

- **Webbed Seat**
- **Curved Easy Grip Handles**
- H Shaped Cross Brace
- Adjustable Glides
- **Casters Optional**
- Dozens of Healthcare Vinyl and Fabric Choices



HCH395

- Webbed Seat
- Side Braces
- Adjustable Glides
- **Casters Optional**
- Dozens of Healthcare Vinyl and Fabric Choices



HCH394

- Webbed Seat
- **Curved Easy Grip Handles**
- H Shaped Cross Brace
- Adjustable Glides
- **Casters Optional**
- Dozens of Healthcare Vinyl and Fabric Choices

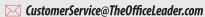


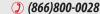
HCH605

- Stacking
- Adjustable Glides
- Dozens of Healthcare Vinyl and Fabric Choices













HCH 1579

- Stackable
- **Fully Upholstered Seat**
- Adjustable Glides
- Dozens of Healthcare Vinyl and Fabric Choices



HCH1169

- Webbed Seat
- One piece bentwood arm
- Adjustable Glides
- Dozens of Healthcare Vinyl and Fabric Choices



HCH1400

- Stackable
- Adjustable Glides
- Dozens of Healthcare Vinyl and Fabric Choices



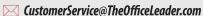


HCH1401

- **Side Braces**
- Adjustable Glides
- Casters Optional
- Dozens of Healthcare Vinyl and Fabric Choices











HCH154

- Round, Open Back
- Adjustable Glides
- **Casters Optional**
- Dozens of Healthcare Vinyl and Fabric Choices



HCH 220

- Webbed Seat
- Stylish Arms
- SideBraces
- Dozens of Healthcare Vinyl and Fabric Choices



HCH 184

- **Upholstered Arms**
- Fully Upholstered Seat and Back
- Side Braces
- Adjustable Glides
- Dozens of Healthcare Vinyl and Fabric Choices



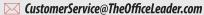
HCH169

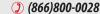
- Webbed Seat
- Adjustable Glides
- Dozens of Healthcare Vinyl and Fabric Choices
















DINING FURNITURE METAL FRAME CHAIR

A wood frame chair helps provide your space a feeling of warmth. When an application requires the strength and long term durability of a metal frame, but the interior suits the look of wood, chose a steel or aluminum frame chair. Ultra durable and upholstered in your choice of fabric or vinyl.



CUSTOM SEATING


Custom frame chairs and a unique combination of fabric make a great looking interior feel even more stylish and welcoming.

CUSTOM LAYOUT B.PG16













HCHM3850

- Aluminum Frame
- Webbed Seat Optional
- Available Non Mar Self Levelling Glides
- Casters and Upholstered Arms Optional
- Dozens of Healthcare Vinyl and Fabric Choices
- 10 Year Warranty



HCHM3866

- **Aluminum Frame**
- Webbed Seat Optional
- Available Non Mar Self Levelling Glides
- Casters and Upholstered Arms Optional
- Dozens of Healthcare Vinyl and Fabric Choices
- 10 Year Warranty



HCHM3728

- **Aluminum Frame**
- Webbed Seat Optional
- Available Non Mar Self Levelling Glides
- Casters and Upholstered Arms Optional
- Dozens of Healthcare Vinyl and Fabric Choices
- 10 Year Warranty



HCHM3874

- **Aluminum Frame**
- Fully Upholstered Seat and Back
- Webbed Seat Optional
- Available Non Mar Self Levelling Glides
- Casters and Upholstered Arms Optional
- Dozens of Healthcare Vinyl and Fabric Choices
- 10 Year Warranty









DINING FURNITURE TABLES & BASES

Any base

- Bases are available in Wood, Steel, and Cast
- All bases come with heavy duty leveling glides
- Multiple Finishes available

Any Top

- Customize and choose any top size
- Choose any shape: Round, Rectangle, Boatshaped or Racetrack Shaped Top
- Create a custom shape for specialized applications
- Dozens of Finishes available
- Specialized materials like solid surfaces available



CAST

- Cast Iron X Base
- Cylindrical Leg with Low Profile Base
- Available in Multiple Powder Coat Finishes
- Adjustable Glides
- Finish: Light Grey with Black edge and Black Base



HALF ROUND

- Cylindrical Leg with Low Profile Base
- Available in Multiple Powder Coat Finishes
- Adjutsable Glides
- Finish: Cappuciino Cherry and Silver Base



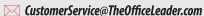
TRADITIONAL

- Solid Wood or Steel Options
- Cylindrical Leg with High Profile Base
- Available in Multiple Finishes
- Adjustable Glides
- Finish: Light Grey with Black edge and Black















WOOD EDGE

- Available with High Pressure Top and Wood Edge or All Wood Top
- Available in Multiple Finishes
- Finish Shown: Maple Legs, Skirt and Edge
- and Charcoal Top



QUEEN ANNE

- Available with High Pressure Top and Wood Edge or All Wood Top
- Available in Multiple Finishes
- Finish Shown: Mahogany



ALL WOOD

- Solid Wood Table
- All Wood Legs, Edge and Top
- Available in Multiple Finishes
- Adjustable Glides



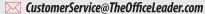
ULTIMATE ADJUSTABILITY

- Four Way Adjustable Table
- Four Surfaces Move Independently
- Manually Adjust the Height and Depth of each
- **Centre Tray**
- Base Available in Multiple Powder Coat Finishes












LOUNGE FURNITURE LOUNGE & PATIENT ROOM CHAIRS

Lounge and common spaces are the most heavily used areas of a hospital or residence. Seating needs to be safe yet comfortble. Specially designed to include smaller overall dimensions to accomodate the elderly or infirm as well as family and friends. Also featuring cleanouts for easy cleaning and solid wood frame construction as well as hundreds of fabric and vinyl options.



RETIREMENT FOYER

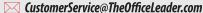
HLC168 Chairs and Custom Three Seater Sofas make this foyer comfortable and inviting. With an all wood coffee table and matching end table to complete the look.

CUSTOM LAYOUT B.PG23















HLC101

- Solid Wood Frame
- **Curved Arms**
- Separate Back and Seat for Easy Cleaning



HLC 557

- Solid Wood Frame
- **Curved Arms**
- Available in Two and Three Seater



HLC 26

- Solid Wood Frame
- Flexible Back for Added Comfort
- Optional Upholstered Arms
- **Cleanout Feature**



HLC 109

- Solid Wood Frame
- **Curved Arms**
- Separate Back and Seat for Easy Cleaning



HLC 456

- Solid Wood Frame
- **Curved Arms**
- Available in Two and Three Seater

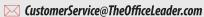


HLC 100

- Heavy Gauge Metal Tube Frame
- **Curved Wood Arms**
- Cleanout Feature
- Available in Two and Three Seater











HLC 554

- Solid Wood Frame
- Wood Reveal Edge available in Multiple Finishes
- Removeable Cushion
- Available in Mutple Fabric and Vinyl Options



HLC 144

- Solid Wood Frame
- **Optional Cleanout Feature**
- Available in Multiple Fabric and Vinyl Options
- Tapered Wood Legs With Multiple Finish Options
- Available in Two and Three Seater



HLC 236

- Solid Wood Frame
- Available in Multiple Fabric and Vinyl Options
- Available in Two and Three Seater

page 22



HLC 772

- Available in High and Low Back
- **Curved Double Arms**
- Cleanout Feature
- Available in Multiple Fabric and Vinyl Options
- Wood Legs with multiple finish options



HLC 242

- Solid Wood Frame
- Removeable Cushion Optional Cleanout Feature
- Available in Multiple Fabric and Vinyl Options
- Tapered Wood Legs With Multiple Finish Options
- Available in Two and Three Seater



HLC 285

- Solid Wood Frame
- Removeable cushions
- Alternative Leg styles and finishes available
- Available in Two and Three Seater














HLC 752

- Solid Wood Frame
- **Optional Cleanout Feature**
- Available in Multiple Fabric and Vinyl Options
- Tapered Wood Legs With Multiple Finish Options
- Available in Two and Three Seater



HLC 147

- Solid Wood Frame
- **Contemporary Wingback**
- **Optional Cleanout Feature**
- Available in Multiple Fabric and Vinyl Options
- Tapered Wood Legs With Multiple Finish Options



HLC 105

- **Traditional Wingback**
- Optional Reclining Mechanism
- Available in Multiple Fabric and Vinyl Options
- Queen Anne Legs Available in multiple finishes



HLC 754

- Solid Wood Frame
- Removeable Cushion Optional Cleanout Feature
- Available in Multiple Fabric and Vinyl Options
- Tapered Wood Legs With Multiple Finish Options
- Available in Two and Three Seater



HLC 168

- Solid Wood Frame
- Removeable Cushion Optional Cleanout Feature
- Available in Multiple Fabric and Vinyl Options
- Tapered Wood Legs With Multiple Finish Options
- Available in Two and Three Seater



HLC 901

- **Reclining Feature**
- Solid Wood Frame
- Wood Legs Available with multiple finish options
- Available in Multiple Fabric and Vinyl Options












To complete the intimate design of a resident room, choose a bed that matches the room furniture. When specialized beds aren't needed, include extremely durable bed frames that are bedbug resistant, and customizeable to include drawers and storage.



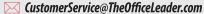
400 SERIES

Overbed Table, Custom Platform Bed with Headboard and Footboard Single Door Wardrobes, 3 Drawer Dresser, Custom Bedside and Custom Overhead Shelf Hot Fudge and Silver Straight Handles

CUSTOM LAYOUT PG. 24














RADIUS SERIES

- Headboard and Footboard
- Made to fit any size bed
- Custom Drill Paterns Available
- Shown in: Cappuccino Cherry


H1/HEAD3629 & H1FOOT3615



CURVE SERIES

- Headboard and Footboard
- Made to fit any size bed
- Custom Drill Paterns Available
- Shown in: Natural Maple

H1/HEAD3629 & H1FOOT3615



ANGLE SERIES

- Headboard and Footboard
- Made to fit any size bed
- Custom Drill Paterns Available
- Shown in: Wild Pear

H4/HEAD3629 & H4FOOT3615



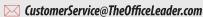
BOW SERIES

- Headboard and Footboard
- Made to fit any size bed
- Custom Drill Paterns Available
- Shown in: Hot Fudge

H4/HEAD3629 & H4FOOT3615











MEDICAL OFFICE CABINETS & SPECIALTY SURFACES

Using customized modular cabinetry gives users the ultimate flexibility to create their ideal workspace without lengthy production times and intrusive installations. Design an area suited to any appliation inlcuding Diagnostic, Examination and Treatment.



SEATING

All Height Adjustable Stools and Metal Frame Patient Chairs available with:

- Optional Arms, Backrest and Foot Rest
- Made from super tough plastic or upholstered in easy to clean vinyl
- Available in dozens of colour options

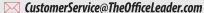
CABINETS

Cabinets are modular and ship fully assembled for quick and easy installation. Items can be ordered in any size and shape to suit any room or application. Units can also be wall mounted or floor supported















SURFACES

Today's healthcare environments require surfaces that meet their heavy everyday usage. The most widely requested surface material is a solid surfaces like Hanex.

Non Porous, Extremely Durable and Anti Bacterial, it's ideal for use in offices, labs, exam rooms and common areas.


FEATURES

- Ships Fully Assembled
- Quick and Easy Installtion
- Completely Customizeable
- 18 Standard Colours and Hardware
- Manual, Digital and RFID Lock Options
- Lifetime Warranty











CREATE A UNIQUE **CUSTOM INTERIOR**

Intellicare is proud to offer the highest level of customization of any casegood manufacturer in the industry. Designers and architects can see their designs come to life using our team of CAD professionals to 3D model your space before it goes into production.



CUSTOM SHAPE

Office Leader casegoods are all made in-house, by our expert team of craftspeople. Our unique production model makes it easy to accomodate customized shapes and cutouts. Create a one of a kind, stand out aesthetic and our in house CAD engineers will produce a Computer Assisted Drawing for you to visualize your creation.

page 28

CUSTOM FEATURES


The needs of each environment are different just as the needs of each patient and resident. Consult your authorized sales person, manufacturer's agent or Office Leader customer service representative to help choose the features and products that are right for you and your needs.

CUSTOM SIZES

When space is an issue, a few inches can make a big difference. In many new builds and renovations, not all rooms are equal. Custom sized items and precise cutouts are two examples of Office Leader's unique ability to provide users a blank canvas with which to design their ideal interior.













page 29





H/OBT100

- "H" type base
- Chrome Plated Steel frame
- Metal color: Silver
- Pneumatic lifting system
- Loading capacity : 10 lbs
- Height adjust range 30"- 47"H
- Size of desktop: 15" x 30.5"
- 4 2" silent castors
- Laminate and Thermofoil Table tops **Available**



H/OBT200

- "H" type base
- 17 Gage Welded Tubular Steel Column and Base with Opal Powdercoat finish
- Infinite height adjust range 28" - 45"H
- Spillguard Lip and Bullnose edge
- Loading Capacity: 50lbs.
- Size of Desktop 30"x15"
- Top available in 7 colours
- 4 2" Twin Wheel Casters
- Vanity and Mirror Optional
- Other base colours available

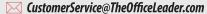


H/OBT400

- "H", "U", or "Fork" design (Low Profile Optional)
- Heavy Duty Steel Frame with Opal powder coat finish
- Gas cylinder lift mechanism
- Infinite height adjust range 27" - 42"H
- Loading Capacity: 100lbs.
- Size of Desktop: 18" x 32"
- 4-2" Twin wheel casters
- Laminate and Thermofoil Table tops **Available**









HMAT-ALD

- 7" Overall Height
- Available in Twin, Double, Queen, King
- 5.5" Bio Foam Core Made up of 4" High Density Bio Foam and 1.5" Convoluted Bio Foam for Maximum Comfort and Breathability
- Exclusive Wall Edge System will keep edges strong and sleepers safe
- Multi Needle Quilted to 3/4" Super Soft Bio Foam and 20oz Hollow Fibre
- Posture Foundation Optional



HMAT-CHI

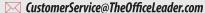
- 10" Overall Height
- Available in Twin, Double, Queen, King
- 720 Continuous coil
- **Insulator Pad**
- 1.5" Convoluted Bio Foam with 1/2" Centre Aquagel
- Tack and Jump quilted to 1/2" Bio Foam and 20oz Hollow Fibre
- Exclusive Wall Edge System will keep edges strong and sleepers safe
- Multi Needle Quilted to 3/4" Super Soft Bio Foam and 20oz Hollow Fibre
- Posture Foundation Optional

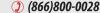


HMAT-ATH

- 10" Overall Height
- Two Sided. Rotate and Flip for **Maximum Longevity**
- 800 Foam Encased, Zoned Comfort **Pockets**
- Available in Twin, Double, Queen, King
- Multi Needle Quilted to 1/2" Super Soft Bio Foam
- Posture Foundation Optional







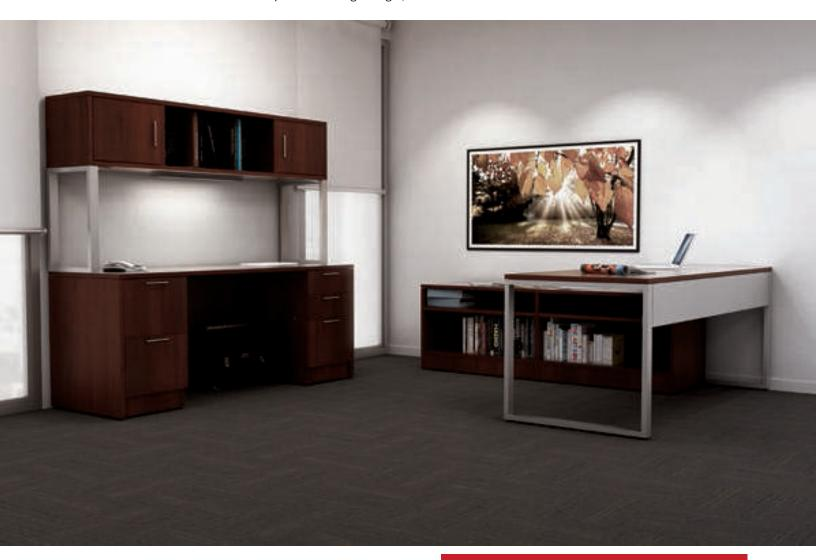


ADMIN FURNITURE **OFFICE DESKS & PRIVATE OFFICES**

Make your administrative areas more effcient by providing workstations geared towards the individual's needs and their responsibilities.

Draw from our decades of experience in building stylish, long lasting office furniture, and create a seamless transition between different departments.

Save time and money on your project by outfiting the entire building with matching products using a single, reliable manufacturer.



PRIVATE OFFICE

L Shape Desk with Steel O Leg and Modesty with Open Storage Credenza Return


Kneespace Credenza with Box Box File and File File Door Open Door Overhead Storage on Steel O Legs with Task Light

Finish: Brunito Cherry / Handle: Straight Silver















L SHAPE

L Shape Desk with Box Box File Return Steel Post Legs Wall Mounted Overhead Storage & Task Light Storage Cabinet and Single Door Wardrobe Finish: Grigio/ Handle: Straight Silver



L SHAPE

L Shape Desk with Box Box File Full Modesty Panel Storage Lateral Credenza Steel Risers Finish: Ash / Handle: Straight Silver



U SHAPE

U Shape Desk with Box Box File Acrylic Modesty Panel Storage Bookcase, Wardrobe, Credenza, Closed Door Overhead Storage & Task Light Finish: Dune / Handle: Straight Silver




DESK & CREDENZA

Desk with Angle Steel Post Legs **Custom Wall Unit** Closed Door Overhead Storage & Task Light Finish: Latitude / Handle: Straight Silver











To help increase productivity, experts agree on the importance in today's workplace of areas to collaborate as well as for quiet reflextion.

The Office Leader will help create a complete solution that's tailored to suit your unique requirements and one that matches the overall look of the interior.



BREAK ROOM

Bar Height Table with Serving Height, Single Drawer/ Double Door Storage Credenzas including two common soild surface tops.


Tubular X-Base Meeting Tables and custom wall mounted Open Overhead Shelving.


Finish: White and Candlight Handle: Straight Black
















ACCENT RECEPTION

L Shaped Desk with Standing Height Privacy Panels **Contrasting Accent Panels** Matching Wall Mounted Accent Panels Finish: White and Candlelight



ACCENT RECEPTION

U Shape Reception Desk with Lateral File Credenza **Decorative Acrylic Front Panel** Glass and Aluminum Door Overhead Storage Storage Bookcase, Multi Media Storage Cabinet Finish: Graphite and White Handle: Straight Silver



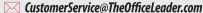
CONFERENCE

Boatshaped Boardroom Table with Storage Bases Storage Wall with Closed Door Storage, Serving Height Box Drawers & Open Shelving Finish: Latitude / Handle: Straight Silver















ORDERING NOTES HANDLES & FINISHES

Bridge - Nickel



Baton - Nickel



Cube - Nickel



Bar - Nickel



Flair - Nickel



Rail - Silver



Rail - Black



Straight - Silver



Straight - Black



Waterfall - Nickel



Waterfall - Black



Flat Loop - Nickel



Flat Loop - Brass



Knob - Silver




Knob - Brass



page 36



CASEGOOD FINISHES











































page 37









ORDERING NOTES TOP, KICKPLATE & FRONT STYLE

TOP STYLES



1/8" Radius

1/4" Radius

KICKPLATE STYLES

Angled Radius Square











Front Style A



Front Style B



Front Style C



Front Style D



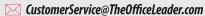
Front Style E



Front Style F













www. The Office Leader. com199 Lee Avenue, Suite 134, Brooklyn, NY 11211 Phone: 866.800.0028 Fax: 718.831.7861 Email: CustomerService@TheOfficeLeader.com





